

Implications for the Epoch of Reionization in the Local Universe

Bingjie Wang

Thesis Advisor: Prof. Timothy M. Heckman

Johns Hopkins University

AAS Dissertation Talk | 1/12/2021

Overview

• Reionization constraints from the Cosmic Microwave Background ($z > \sim 6$)

"A projected estimate of the reionization optical depth using the CLASS experiment's samplevariance limited E-mode measurement,"

Watts, BW & CLASS, ApJ (2018).

• Local analogs to reionization-era galaxies ($z \sim 0.3$)

"A new technique for selecting galaxies leaking Lyman-continuum photons: [S II]-deficiency," BW, Heckman, Leitherer, et al., ApJ (2019).


"The Low-redshift Lyman-continuum Survey: [S II]-deficiency and the leakage of ionizing radiation,"

BW, Heckman, & the survey collaboration, submitted to ApJ (2021).

• Starburst-driven outflows ($z \sim 0.07$)


"A systematic study of galactic outflows via fluorescence emission: implications for their size and structure,"

BW, Heckman, et al., ApJ (2020).



When did reionization happen?

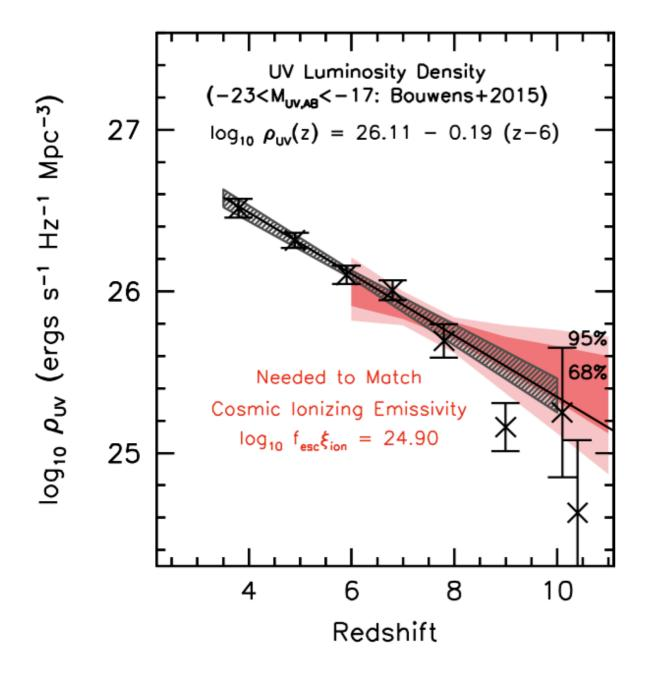
- **Spectroscopy of distant quasars:** reionization ends by *z* ~ 6 (e.g., Fan+ 2006)
- The cosmic microwave background:
 - mid-point redshift of reionization $z = 7.7 \pm 0.7$ (Planck 2018 VI)
 - future measurements of polarization will tighten the constraint (e.g., CLASS; Watts, BW+ 2018)



How did reionization happen?

- Where did ionizing (Lyman-continuum; LyC) photons come from?
- How did ionizing photons escape into the intergalactic medium?

Star-forming galaxies as ionizing sources



Sufficient to reionize the universe as inferred from the UV luminosity function.

But what makes it possible for LyC to escape into the IGM?

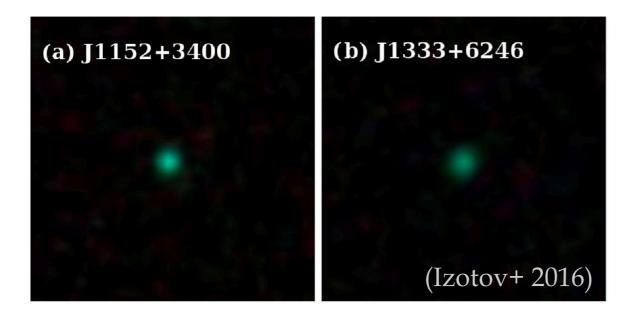
 Neutral H column of ~10⁻³ M_☉ pc⁻² (10¹⁷ cm⁻²) absorbs all H-ionizing radiation.

The neural IGM during reionization precludes direct observations of LyC.

A strategy: studying LyC emitters at low redshifts

~ 10 direct detections in recent years, e.g., Borthakur+ 2014; Leitherer+ 2016; Izotov+ 2016, 2018.

Benchmark sample: Green-Pea galaxies, characterized by high [O III]/[O II] flux ratios.



The Low-redshift LyC Survey (HST-GO-15626; PI A. Jaskot)



Increased

sample

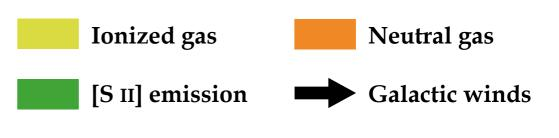
66 star-forming galaxies at $z \sim 0.3$, satisfying at least one of the following criteria:

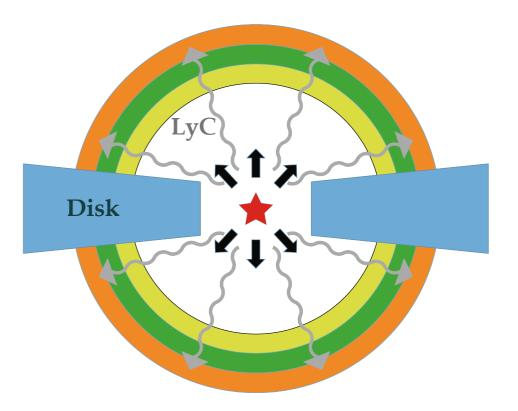
- [O III]/[O II] flux ratio > 3
- UV spectral slope < -2
- SFR/area > 0.1 M \odot yr⁻¹ kpc⁻².

A new LyC signpost: [S II]-deficiency

The ionization potential for producing [S II] (10.4 eV) < that needed for ionizing H I (13.6 eV).

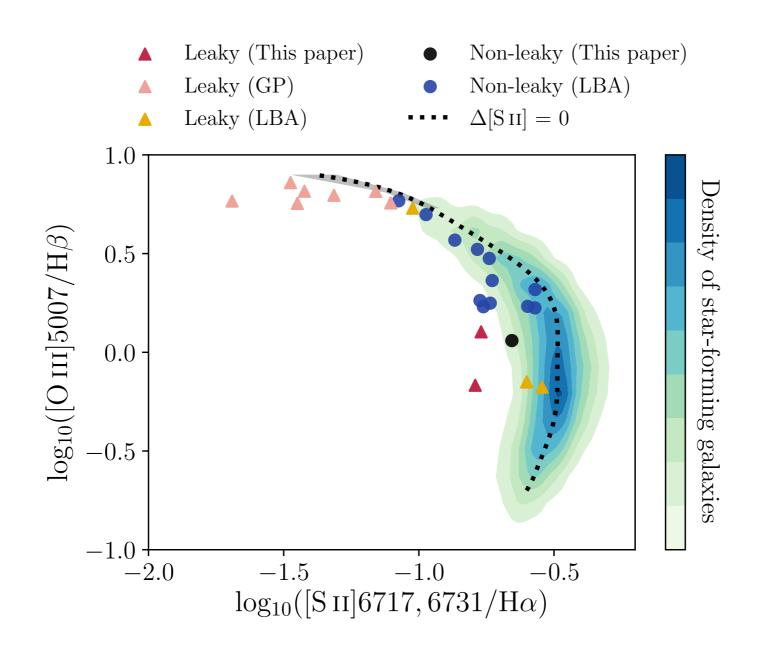
[S II] emission mostly arises in the **partially ionized region**, which is expected to be weak when the **neutral region** is absent to allow LyC to escape.





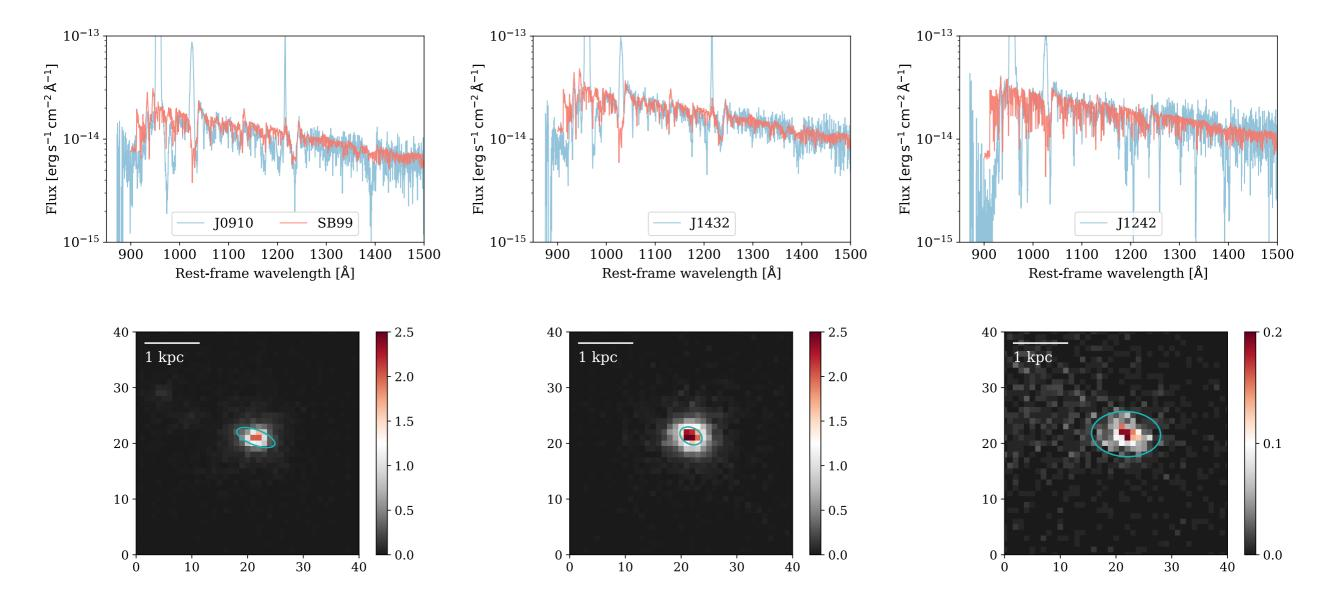
Definition of [S II]-deficiency

Defined with respect to typical SDSS star-forming galaxies — a galaxy's displacement in $\log([S II]/H\alpha)$ from the ridge line

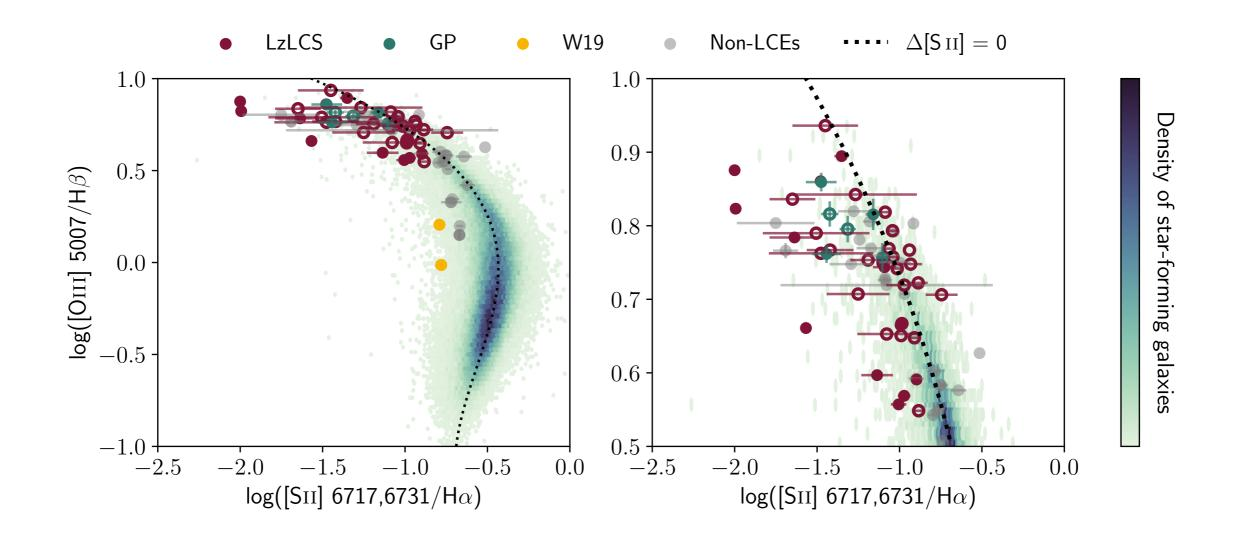


Results from a pilot HST program

Two out of the three [S II]-weak-selected star-forming galaxies are confirmed to be LCEs.

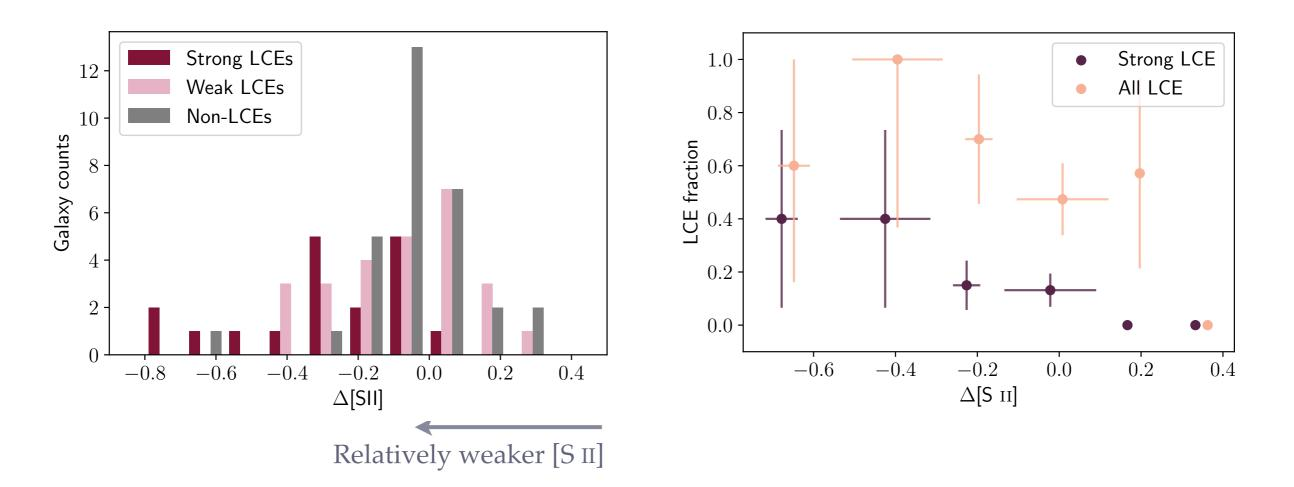


Results from the Low-z LyC Survey



Statistical tests

[S II]-deficiency diagnostic can reliably select candidates of LyC emitters.

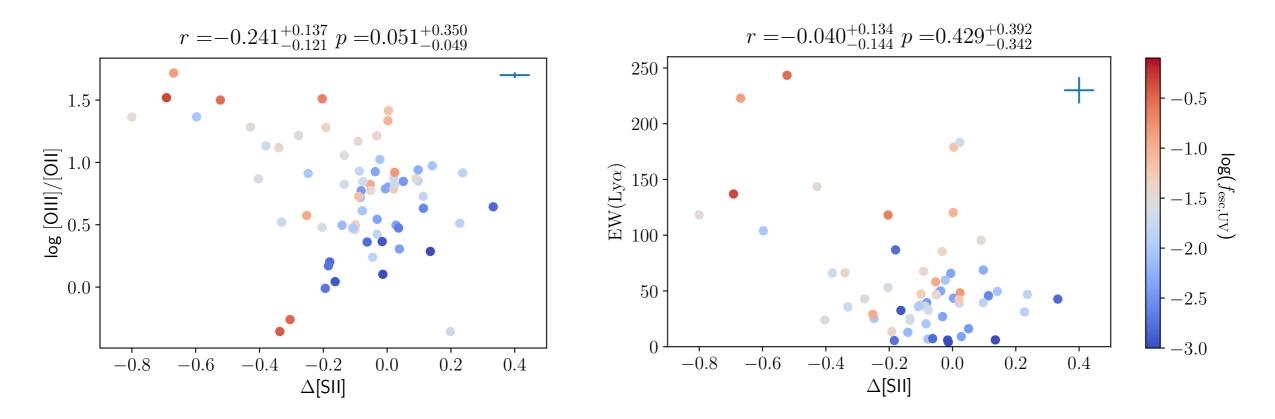


Distributions of LCEs differ from that of non-LCEs along the axis of [S II]-deficiency.

Fractions of LCEs detected increase as [S II]-deficiency becomes more prominent.

Comparisons to other LyC diagnostics

Correlations btw [S II]-deficiency and other diagnostics are weak, indicating that it provides independent information on LyC leakage.

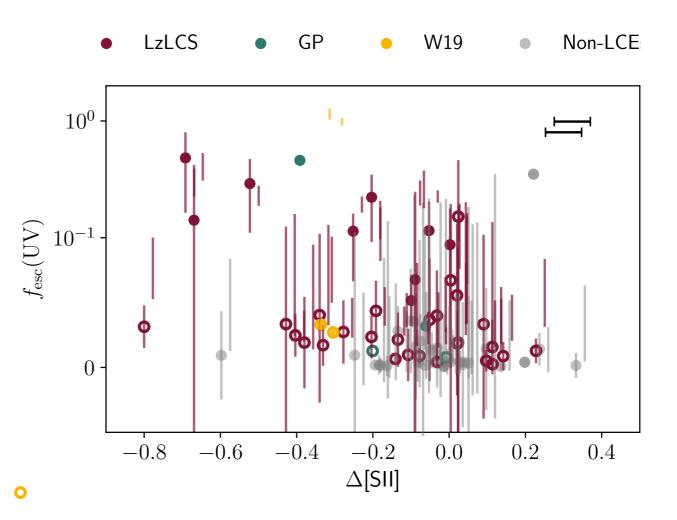


(BW+ 2021)

Escape fractions

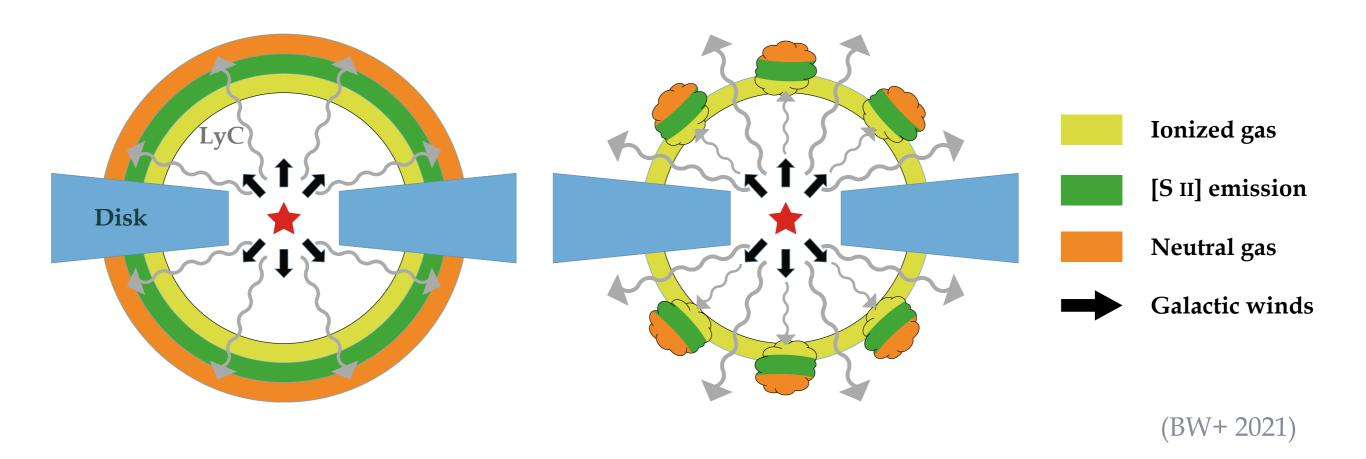
The escape fraction (*f*_{esc}) is very important for understanding reionization, but remains poorly constrained.

The weak correlation with significant scatter suggests that it is not obvious to infer f_{esc} from numerical values of [S II]-deficiency.



(BW+ 2021)

Photoionization models



The weak correlation may indicate:

- line-of-sight variations caused by porous H I regions (e.g., Steidel+ 2018; Nakajima+ 2020)
- anisotropically escaping LyC photons (e.g., Cen & Kimm 2015)

Conclusions

How did reionization happen?

• Where did ionizing (Lyman-continuum; LyC) photons come from?

- **Star-forming galaxies** are the best candidates;
- We have selected LyC-emitting galaxies based on [S II]-deficiency

 a sign of gas that is optically thin to ionizing radiation;
- [S II]-deficient candidates tend to be strong LyC emitters.
- How did ionizing photons escape into the intergalactic medium?
 - Only a weak correlation is found between numerical values of [S II]-deficiency and LyC escape fraction.
 - line-of-sight variations caused by porous H I regions;
 - anisotropically escaping LyC photons.